

2.8X0.8mm RIGHT ANGLE SMD CHIP LED LAMP

#### **Features**

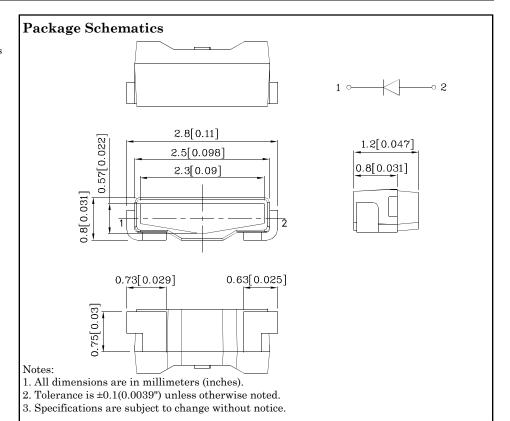
- $\bullet$  Ideal for indication light on hand held products
- Long life and robust package
- Standard Package: 2,000pcs/ Reel
- $\bullet$  MSL (Moisture Sensitivity Level): 3
- RoHS compliant







# ATTENTION OBSERVE PRECAUTIONS FOR HANDLING ELECTROSTATIC DISCHARGE SENSITIVE DEVICES



Absolute Maximum Rating (TA=25°C)	FWS (InGaN)	Unit		
Reverse Voltage	$V_{\mathrm{R}}$	5	V	
Forward Current	$I_{\mathrm{F}}$	30	mA	
Forward Current (Peak) 1/10 Duty Cycle 0.1ms Pulse Width	iFS	100	mA	
Power Dissipation	$P_D$	120	mW	
Operating Temperature	$T_{A}$	-40 ~ +85	°C	
Storage Temperature	Tstg	-40 ~ +85	-0	
Electrostatic Discharge Thresh (HBM)	250	V		

Operating Characteristics $(T_A=25^{\circ}C)$		FWS (InGaN)	Unit
Forward Voltage (Typ.) (I <sub>F</sub> =20mA)	$V_{ m F}$	3.3	V
Forward Voltage (Max.) (I <sub>F</sub> =20mA)	$V_{\mathrm{F}}$	4	V
Reverse Current (Max.) (V <sub>R</sub> =5V)	${ m I}_{ m R}$	50	uA
Chromaticity Coordinates	X	0.31	
(Typ.)	у	0.31	
Capacitance (Typ.) (V <sub>F</sub> =0V, f=1MHz)	С	100	pF

Part Number	Emitting Color	Emitting Material	Lens-color	Luminous Intensity CIE127-2007* (I <sub>F</sub> =20mA) mcd		Viewing Angle 20 1/2
				min.	typ.	
XZFWS81FS	White	InGaN	Water Clear	1000*	1395*	110°

<sup>\*</sup>Luminous intensity value is in accordance with CIE127-2007 standards.

Feb 20,2014





#### **Handling Precautions**

 $Compare\ to\ epoxy\ encapsulant\ that\ is\ hard\ and\ brittle,\ silicone\ is\ softer\ and\ flexible.\ Although\ its\ characteristic\ significantly\ reduces\ thermal\ stress,\ it\ is\ more\ susceptible\ to\ damage\ by\ external\ mechanical\ force.$ 

As a result, special handling precautions need to be observed during assembly using silicone encapsulated LED products. Failure to comply might lead to damage and premature failure of the LED.

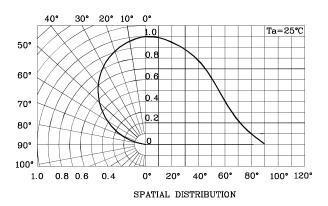
1.Do not directly touch or handle the silicone lens surface. It may damage the internal circuitry.



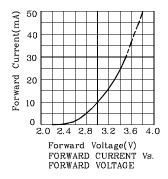
2. As silicone encapsulation is permeable to gases, some corrosive substances such as  $H_2S$  might corrode silver plating of leadframe. Special care should be taken if an LED with silicone encapsulation is to be used near such substances.

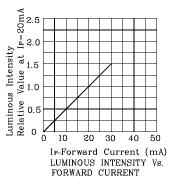
Feb 20,2014

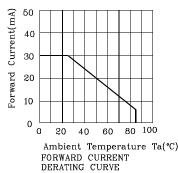


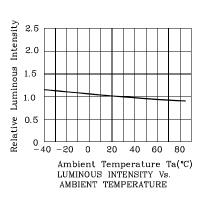


#### ❖ FWS



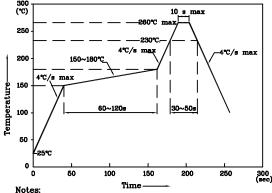






## LED is recommended for reflow soldering and soldering profile is shown below.

Reflow Soldering Profile for SMD Products (Pb-Free Components)

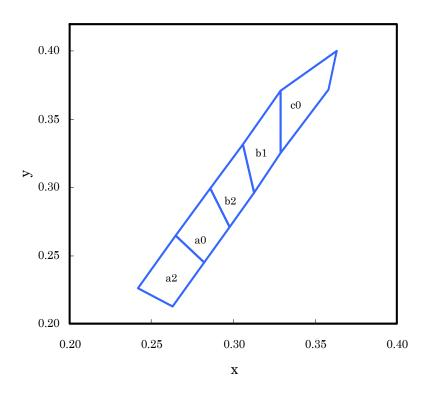


- 1. Maximum soldering temperature should not exceed 260°C
- 2. Recommended reflow temperature: 145°C-260°C
- 3. Do not put stress to the epoxy resin during high temperatures conditions



#### XZFWS81FS

### White CIE



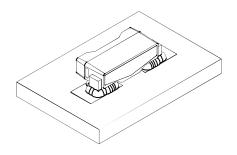
	X	У		x	У		X	у
a2	0.263	0.213	а0	0.282	0.245		0.298	0.271
	0.282	0.245		0.298	0.271	b2	0.313	0.296
	0.265	0.265		0.286	0.299	02	0.306	0.332
	0.242	0.226		0.265	0.265		0.286	0.299
b1	0.313	0.296	c0	0.329	0.325			
	0.329	0.325		0.358	0.372			
	0.329	0.371		0.363	0.400			
	0.306	0.332		0.329	0.371			

#### Notes

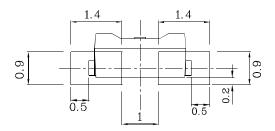
Shipment may contain more than one chromaticity regions. Orders for single chromaticity region are generally not accepted. Measurement tolerance of the chromaticity coordinates is  $\pm 0.01$ .



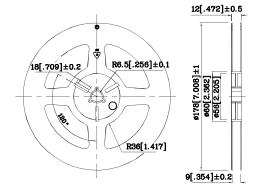
❖ The device has a single mounting surface. The device must be mounted according to the specifications.



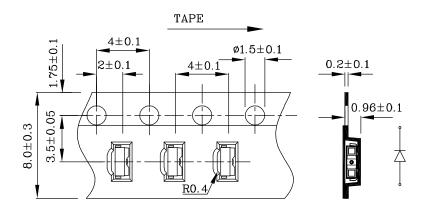
**♦** Recommended Soldering Pattern (Units: mm; Tolerance: ± 0.1)



#### **❖** Reel Dimension



#### **❖** Tape Specification (Units:mm)



#### Remarks:


If special sorting is required (e.g. binning based on forward voltage, luminous intensity/ luminous flux or chromaticity), the typical accuracy of the sorting process is as follows:

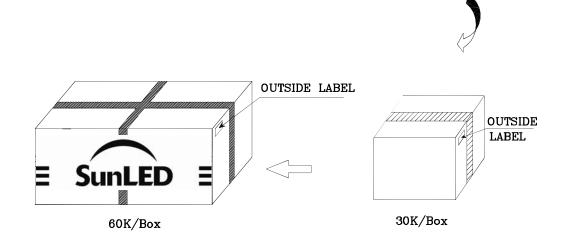
- 1. Measurement tolerance of the chromaticity coordinates is  $\pm 0.01$ .
- 2. Luminous Intensity/ Luminous Flux: +/-15%
- 3. Forward Voltage: +/-0.1V

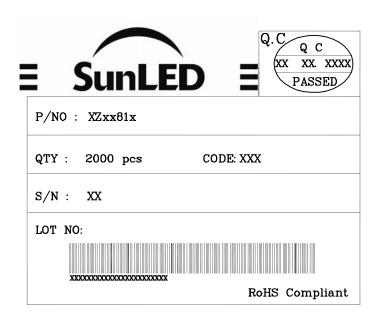
Note: Accuracy may depend on the sorting parameters.



#### PACKING & LABEL SPECIFICATIONS







#### TERMS OF USE

- 1. Data presented in this document reflect statistical figures and should be treated as technical reference only.
- 2. Contents within this document are subject to improvement and enhancement changes without notice.
- 3. The product(s) in this document are designed to be operated within the electrical and environmental specifications indicated on the datasheet. User accepts full risk and responsibility when operating the product(s) beyond their intended specifications.
- 4. The product(s) described in this document are intended for electronic applications in which a person's life is not reliant upon the LED. Please consult with a SunLED representative for special applications where the LED may have a direct impact on a person's life.
- 5. The contents within this document may not be altered without prior consent by SunLED.
- $6. \ Additional \ technical \ notes \ are \ available \ at \ \underline{http://www.SunLEDusa.com/TechnicalNotes.asp}$

Feb 20,2014

XDSB4366 V3-Z Layout: Maggie L.