©2020, PUI Audio Inc.



AT-3050-TT-R

Features:

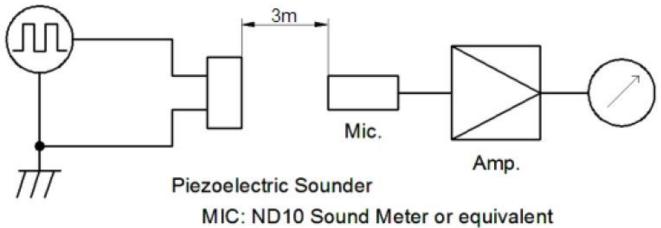
- Designed to withstand 100 Vp-p sine wave and 60 V0-p square wave input
- Able to create more than 90 dBA output at 3 meters
- 4 kHz to 6 kHz bandpass design

Specifications

Parameters	Values	Units
Rated Voltage	18	Vp-p
Rated Voltage Range (Sinewave)	1~85	Vp-p
Max Instantaneous Volts (Sinewave)	100	Vp-p
Rated Voltage Range (Square wave)	1 ~ 50	V0-p
Max Instantaneous Volts (Square wave)	60	V0-p
Minimum SPL @ 10cm/1m/3m*	115/95/90	dBA
Resonant Frequency	5000 ±1000	Hz
Housing Material	PBT + 20% Glass Fiber	-
Weight	3.5	Grams
Acceptable Soldering Methods	Hand Solder, Wave Solder	See Page 3 for details
Environmental Compliances	RoHS	-
Storage Temperature	-40 ~ +85	°C
Operating Temperature	-40 ~ +85	°C

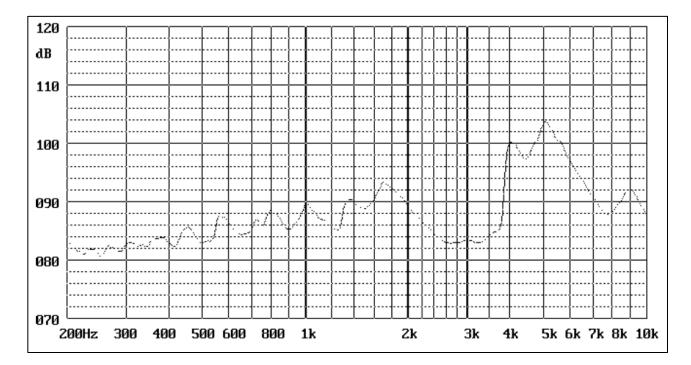
*At rated voltage

Test Method



Signal Generator: DF1641D or equivalent

Typical Frequency Response (18 Vp-p sine-sweep with mic spaced at 3m)

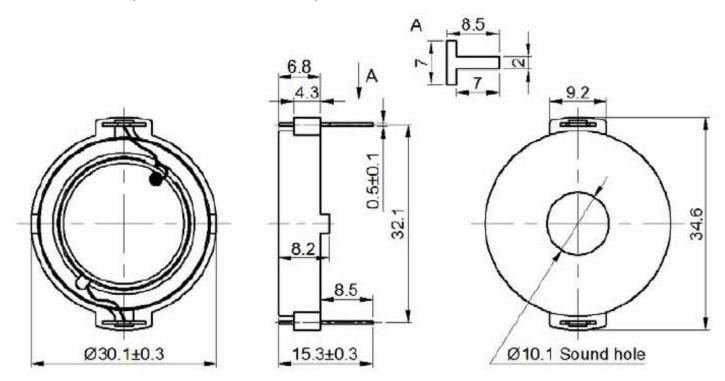


Reliability Testing

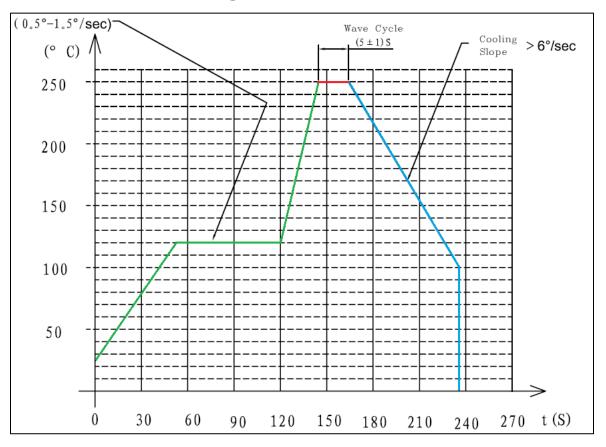
Type of Test	Test Specifications	
High Temperature Test	+85±2°C, 96 Hours	
Low Temperature Test	-40±2°C, 96 Hours	
Humidity Test	40±2°C ,93(+2/-3)% RH for 96Hrs	
	-40±2°C, 30minutes +20±2°C, 15 minutes +85±2°C, 30 minutes +20±2°C, 15 minutes	
Temperature Cycle Testing	Total of 5 cycles	
Vibration Test	10 to 55 Hz band of vibration frequency to each of 3 perpendicular directions for 2 hrs.	
Drop Test	The part shall be dropped from the height of 70cm onto a 10mm thick wooden board; 3 times per axial direction (x, y &z) a total of 9 times.	

After 4 hours at room temperature, the product shall meet specifications. SPL should be within ±10dB compared with initial value.

Dimensions (Units: mm Tolerance: ±0.5mm)



Recommended Wave Soldering Procedure



PUI Audio, Inc., 3541 Stop Eight Road, Dayton, OH 45414 Tel: (937) 415-5901 Fax: (937) 415-5925

Packaging

TBD

Specifications Revisions			
Revision	Description	Date	
-	Released from Engineering	4/6/20	

Note:

- 1. Unless otherwise specified:
 - A. All dimensions are in millimeters.
 - B. Default tolerances are ± 0.5 mm and angles are $\pm 3^{\circ}$.
- 2. Specifications subject to change or withdrawal without notice.