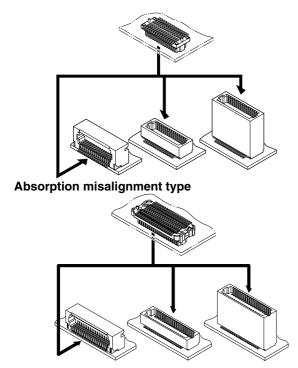


JMC CONNECTOR



0.5mm pitch/Board-to-board connectors



This JMC connector is 0.5mm pitch SMT type board to board connector with selection of boss existence. Comparing with conventional JMC connector, more small and space saving are realized. Various types are available such as top/side entry type connectors including the development of the stacking height variation for plug and the absorption misalignment type for receptacle.

- Secure mating
- Distortion preventive construction
- Versatile number of circuit and height
- Absorbing misalignment when mating connector

Specifications -

Current rating: 0.5 A AC, DCVoltage rating: 50 V AC, DC

• Temperature range: -25°C to +85°C

(including temperature rise in applying

electrical current)

• Contact resistance: Initial value/ 50 m Ω max.

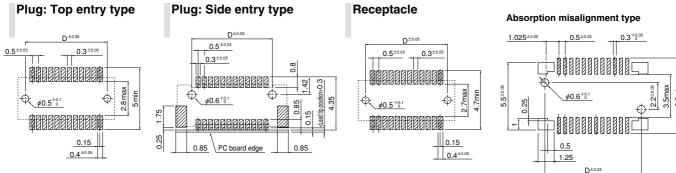
After environmental tests/ 100 m Ω max.

- Insulation resistance: 50 $\text{M}\Omega$ min.
- Withstanding voltage: 100 VAC/minute
- * Contact JST for nitrogen (N2) reflow soldering.
- * Refer to "General Instruction and Notice when using Terminals and Connectors" at the end of this catalog.
- * Contact JST for details.
- * Compliant with RoHS.

Standards -

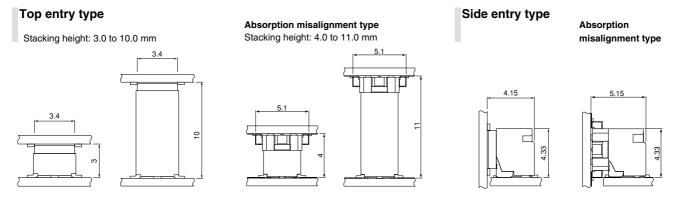
Recognized E60389

© Certified LR20812



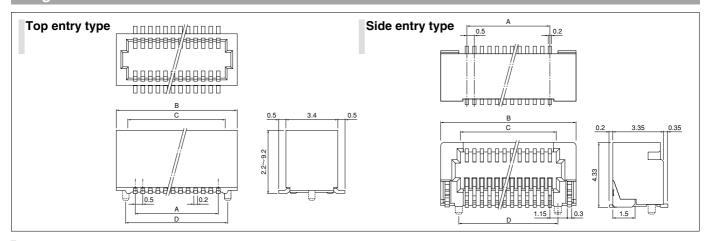
Note: 1. The above figure is the figure viewed from the connector mounting side.

 $2. \ \ Tolerances \ are \ non-cumulative: \pm 0.03 mm \ for \ all \ centers. \ The \ dimensions \ above \ should \ serve \ as \ a \ guideline. \ Contact \ JST \ for \ details.$



JMC CONNECTOR

Plug



Top entry type

		Model No.			Dimensions (mm)				
	Circuits	Stacking height (mm)			^	В	С	D	
		3.0	3.5	4.0	4.5	5.5 7.9 7.0 9.4 9.5 11.9 12.0 14.4 14.5 16.9	_ b)	
	18	18P3.0-JMCS-G-TF(N)	_			4.0	6.4	4.9	_
	20	20P3.0-JMCS-G-TF(N)	20P3.5-JMCS-G-TF(N)		20P4.5-JMCS-G-TF(N)	4.5	6.9	5.4	_
Without	24	_	24P3.5-JMCS-G-TF(N)			5.5	7.9	6.4	_
bosses	30	30P3.0-JMCS-G-TF(N)	30P3.5-JMCS-G-TF(N)	30P4.0-JMCS-G-TF(N)	_	7.0	9.4	7.9	_
003363	40	40P3.0-JMCS-G-TF(N)	40P3.5-JMCS-G-TF(N)	40P4.0-JMCS-G-TF(N)	_	9.5	11.9	10.4	_
	50	50P3.0-JMCS-G-TF(N)	_	_	_	12.0	14.4	12.9	_
	60	60P3.0-JMCS-G-TF(N)	_	_	_	14.5	16.9	15.4	_
	20	20P3.0-JMCS-G-B-TF(N)	20P3.5-JMCS-G-B-TF(N)	_	20P4.5-JMCS-G-B-TF(N)	4.5	6.9	5.4	5.7
	24	_	_	24P4.0-JMCS-G-B-TF(N)	_	5.5	7.9	6.4	6.7
With	30	_	30P3.5-JMCS-G-B-TF(N)	30P4.0-JMCS-G-B-TF(N)	_	7.0	9.4	7.9	8.2
bosses	40	40P3.0-JMCS-G-B-TF(N)	40P3.5-JMCS-G-B-TF(N)	40P4.0-JMCS-G-B-TF(N)	_	9.5	11.9	10.4	10.7
DOSSES	44	44P3.0-JMCS-G-B-TF(N)	_	_	_	10.5	12.9	11.4	11.7
	50	50P3.0-JMCS-G-B-TF(N)	_	50P4.0-JMCS-G-B-TF(N)	_	12.0	14.4	12.9	13.2
	60	60P3.0-JMCS-G-B-TF(N)	_	60P4.0-JMCS-G-B-TF(N)	_	14.5	16.9	15.4	15.7
Q'ty	/ reel	2,500	2,000	2,000	1,500				

			Model No.				Dimensions (mm)				
	Circuits		Stacking	height (mm)			В	С	D		
		5.0	5.5	6.0	6.5	1 A			D		
	14	14P5.0-JMCS-G-TF(N)	_		_	3.0	5.4	3.9	_		
	20	20P5.0-JMCS-G-TF(N)	20P5.5-JMCS-G-TF(N)	20P6.0-JMCS-G-TF(N)	_	4.5	6.9	5.4	_		
Without	30	_	_		30P6.5-JMCS-G-TF(N)	7.0	9.4	7.9	_		
bosses	40	40P5.0-JMCS-G-TF(N)	_	_	_	9.5	11.9	10.4	_		
	50	50P5.0-JMCS-G-TF(N)	-	_	_	12.0	14.4	12.9	_		
	60	_	60P5.5-JMCS-G-TF(N)	_	_	14.5	16.9	15.4	_		
	14	14P5.0-JMCS-G-B-TF(N)	_		_	3.0	5.4	3.9	4.2		
With	20	20P5.0-JMCS-G-B-TF(N)	20P5.5-JMCS-G-B-TF(N)	20P6.0-JMCS-G-B-TF(N)	_	4.5	6.9	5.4	5.7		
	30	_	-	_	30P6.5-JMCS-G-B-TF(N)	7.0	9.4	7.9	8.2		
bosses	40	40P5.0-JMCS-G-B-TF(N)	_	40P6.0-JMCS-G-B-TF(N)	40P6.5-JMCS-G-B-TF(N)	9.5	11.9	10.4	10.7		
	60	60P5.0-JMCS-G-B-TF(N)	_	60P6.0-JMCS-G-B-TF(N)	_	14.5	16.9	15.4	15.7		
Q'tv	/ reel	1.500	1.000	1.000	1.000						

			Model No.				Dimensions (mm)			
	Circuits	Stacking height (mm)					В		D	
		7.0	7.5	8.0	8.5	_ ^	-		D	
Without	20	20P7.0-JMCS-G-TF(N)		_	_	4.5	6.9	5.4		
bosses	50	50P7.0-JMCS-G-TF(N)		_	_	12.0	14.4	12.9		
With	34	_		_	34P8.5-JMCS-G-B-TF(N)	8.0	10.4	8.9	9.2	
	50	50P7.0-JMCS-G-B-TF(N)	50P7.5-JMCS-G-B-TF(N)	50P8.0-JMCS-G-B-TF(N)	_	12.0	14.4	12.9	13.2	
bosses	64			64P8.0-JMCS-G-B-TF(N)	_	15.5	17.9	16.4	16.7	
Q'ty	/ reel	1,000	,000 600 600		500					

			Mode	l No.		D	imensio	ons (mn	n)
	Circuits		Stacking I	neight (mm)			В	С	D
	20 30 50 20 30 40 50	9.0	10.0	_	_	_ ^	B		
Without	20	_	20P10.0-JMCS-G-TF(N)	_		4.5	6.9	5.4	_
	l 30 l	30P9.0-JMCS-G-TF(N)	_	_	_	7.0	9.4	7.9	_
bosses	50	50P9.0-JMCS-G-TF(N)	_	_	_	12.0	14.4	12.9	_
	20	_	20P10.0-JMCS-G-B-TF(N)	_	_	4.5	6.9	5.4	5.7
With	30	30P9.0-JMCS-G-B-TF(N)		_	_	7.0	9.4	7.9	8.2
	40	40P9.0-JMCS-G-B-TF(N)	40P10.0-JMCS-G-B-TF(N)	_	_	9.5	11.9	10.4	10.7
bosses	50	50P9.0-JMCS-G-B-TF(N)		_	_	12.0	14.4	12.9	13.2
	60	60P9.0-JMCS-G-B-TF(N)	_	_	_	14.5	16.9	15.4	15.7
Q'ty	/ reel	500	500	_	_				

RoHS compliance

- Note: 1. The stacking height of absorption misalignment type is 1.0mm higher than that of standard type.
 - As for the overall gold plated product, "(N)" is not given to the end of model No.
 The products listed above are supplied on embossed-tape.

JMC CONNECTOR

Plug

Side entry type

	Circuits	Model No.		Dimension	ons (mm)		Q'ty /
	Circuits	Widdel No.	Α	В	С	D — — — — — — — — — — — 5.55 6.55 8.05 9.05 10.55 12.05 13.05 15.55	reel
	20	20PS-JMCS-G-1-TF(N)	4.5	7.9	5.4		1,500
	24	24PS-JMCS-G-1-TF(N)	5.5	8.9	6.4		1,500
Without bosses -	30	30PS-JMCS-G-1-TF(N)	7.0	10.4	7.9		1,500
	34	34PS-JMCS-G-1-TF(N)	8.0	11.4	8.9		1,500
	40	40PS-JMCS-G-1-TF(N)	9.5	12.9	10.4		1,500
	50	50PS-JMCS-G-1-TF(N)	12.0	15.4	12.9	_	1,500
	60	60PS-JMCS-G-1-TF(N)	14.5	17.9	15.4		1,500
	20	20PS-JMCS-G-1B-TF(N)	4.5	7.9	5.4	5.55	1,500
	24	24PS-JMCS-G-1B-TF(N)	5.5	8.9	6.4	6.55	1,500
With	30	30PS-JMCS-G-1B-TF(N)	7.0	10.4	7.9	8.05	1,500
	34	34PS-JMCS-G-1B-TF(N)	8.0	11.4	8.9	9.05	1,500
Without bosses	40	40PS-JMCS-G-1B-TF(N)	9.5	12.9	10.4	10.55	1,500
	46	46PS-JMCS-G-1B-TF(N)	11.0	14.4	11.9	12.05	1,500
	50	50PS-JMCS-G-1B-TF(N)	12.0	15.4	12.9	13.05	1,500
	60	60PS-JMCS-G-1B-TF(N)	14.5	17.9	15.4	15.55	1,500

Material and Finish

Contact: Phosphor bronze, nickel-undercoated, gold-plated (nickel-stripe)

Housing: PA 6T, UL94V-0

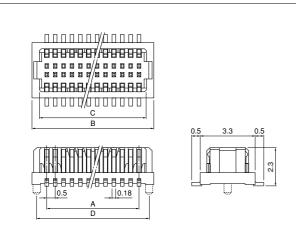
Solder tab: Brass, tin-plated (reflow treatment)

RoHS compliance This product displays (LF)(SN) on a label.

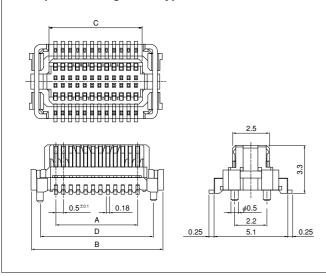
Note: 1. The products listed above are supplied on embossed-tape.

2. As for the overall gold plated product, "(N)" is not given to the end of model No.

Receptacle



Absorption misalignment type



Circuits	Mode	el No.	Dimensions (mm)			Q'ty /	
Circuits	Without bosses	With bosses	Α	В	С	D	reel
14	14R-JMCS-G-TF (NSA)	14R-JMCS-G-B-TF (NSA)	3.0	4.8	3.9	4.2	2,500
18	18R-JMCS-G-TF (NSA)	_	4.0	5.8	4.9	5.2	2,500
20	20R-JMCS-G-TF (NSA)	20R-JMCS-G-B-TF (NSA)	4.5	6.3	5.4	5.7	2,500
24	24R-JMCS-G-TF (NSA)	24R-JMCS-G-B-TF (NSA)	5.5	7.3	6.4	6.7	2,500
30	30R-JMCS-G-TF (NSA)	30R-JMCS-G-B-TF (NSA)	7.0	8.8	7.9	8.2	2,500
34	34R-JMCS-G-TF (NSA)	34R-JMCS-G-B-TF (NSA)	8.0	9.8	8.9	9.2	2,500
40	40R-JMCS-G-TF (NSA)	40R-JMCS-G-B-TF (NSA)	9.5	11.3	10.4	10.7	2,500
46	46R-JMCS-G-TF (NSA)	46R-JMCS-G-B-TF (NSA)	11.0	12.8	11.9	12.2	2,500
50	50R-JMCS-G-TF (NSA)	50R-JMCS-G-B-TF (NSA)	12.0	13.8	12.9	13.2	2,500
60	60R-JMCS-G-TF (NSA)	60R-JMCS-G-B-TF (NSA)	14.5	16.3	15.4	15.7	2,500

Material and Finish

Contact: Phosphor bronze, nickel-undercoated, gold-plated (nickel-stripe) Housing: PA 6T, UL94V-0

RoHS compliance

Note: 1. The products listed above are supplied on embossed-tape.

2. As for the overall gold plated product, "(S)" instead of "(NSA)" shall be given to the end of model No.

Absorption misalignment type

Circuits	Model No.			Dimensions (mm)				
	Without bosses	With bosses	Α	В	C	D	Q'ty / reel	
20	20RF-JMCS-G-1-TF(N)	20RF-JMCS-G-1B-TF(N)	4.5	8.0	5.4	6.75	1,000	
30	30RF-JMCS-G-1-TF(N)	30RF-JMCS-G-1B-TF(N)	7.0	10.5	7.9	9.25	1,000	
40	40RF-JMCS-G-1-TF(N)	40RF-JMCS-G-1B-TF(N)	9.5	13.0	10.4	11.75	1,000	
44	_	44RF-JMCS-G-1B-TF(N)	10.5	14.0	11.4	12.75	1,000	
50	50RF-JMCS-G-1-TF(N)	50RF-JMCS-G-1B-TF(N)	12.0	15.5	12.9	14.25	1,000	
60	60RF-JMCS-G-1-TF(N)	60RF-JMCS-G-1B-TF(N)	14.5	18.0	15.4	16.75	1,000	
64	_	64RF-JMCS-G-1B-TF(N)	15.5	19.0	16.4	17.75	1,000	

Material and Finish

Contact: Phosphor bronze, nickel-undercoated, gold-plated (nickel-stripe) Housing: PA 6T, UL94V-0

Solder tab: Brass, copper-undercoated, tin-plated (reflow treatment)

RoHS compliance This product displays (LF)(SN) on a label. Note: 1. The products listed above are supplied on embossed-tape.

2. Not CSA approved.